FY24 - FY28 Capital Plan

Administration & Finance Committee September 20, 2023



Agenda

- Capital Planning Context / Background
- Capital Plan Summary
- Appendices
 - Capital Policy Overview
 - Dashboard Data
 - Conceptual (Not Yet Authorized) Projects
 - Sustainability
 - Real Estate & Asset Management
 - Campus Data
 - Project Votes

Key Takeaways

- University Capital Plan totals 137 projects and \$2.1 billion with 73% funded by University resources including debt and other operating funds
- Commercial paper used to bridge to next long-term borrowing expected early 2024
- Deferred maintenance totals \$4.8 billion; authorized projects will continue to address backlog, but a strategy and significant investments are needed
- Continued advocacy for State resources; potential for Federal Inflation Reduction Act funds to support conceptual projects and deferred maintenance

Capital Planning: Context / Background

University Capital: by the Numbers

With 518 buildings and 27.2 million gross square feet of space, the University has a complex and extensive real estate profile that needs to be actively managed.



\$4.8 billion deferred maintenance backlog



About **92,000 students**, **staff**, **and faculty**



27.2 million total GSF across the university



~3,677 maintained acres



518 buildings across 5 campuses



~\$18.0 billion replacement value

Debt Facts

University credit rating: Aa2 stable (Moody's), AA- stable

(S&P), AA stable (Fitch)

Total debt outstanding:

\$3.3 billion as of 6/30/22

Annual debt service:

\$218 million as of 6/30/22

Debt service burden:

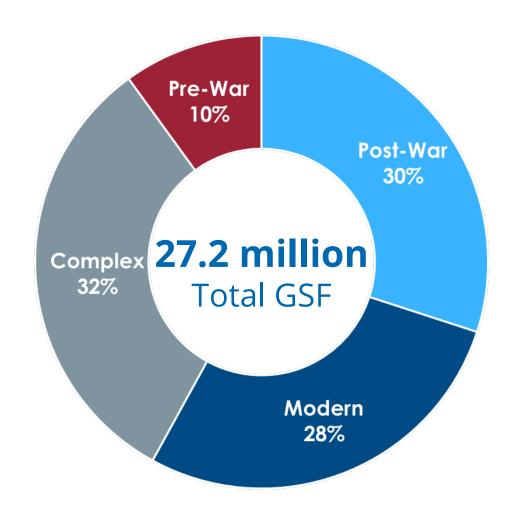
5.8% (peers are under 5%) as of 6/30/22

Financial leverage ratio:

0.53 (total cash/total adjusted debt) (below the peer median of 0.70, indicating the University has higher total debt in relation to peers) as of 6/30/22

UMass Building Age

58% of University built in eras requiring higher levels of care and maintenance today



Construction Eras

- Pre-War (pre-1951): durable construction, older but lasts longer
- Post-War (1951-1975): lower quality, needs more repairs & renovation
- Modern (1975-1990): quick flash construction, low quality components
- Complex (post-1990): technically complex, higher quality, more expensive to maintain or repair

Capital Plan

What is it?

Comprehensive, five-year plan of capital investment based on financial planning, policy priorities, and strategic plans to ensure effective investment in the future and management of capital assets

What is included?

- ✓ Prioritized list of projects
- ✓ Connection to strategic plans
- ✓ Funding sources
- ✓ Impacts on deferred maintenance and key ratios
- ✓ Informed by the 5-year financial forecast

When do we do it?

Developed and presented to the Board of Trustees biennially; updates prepared and presented quarterly

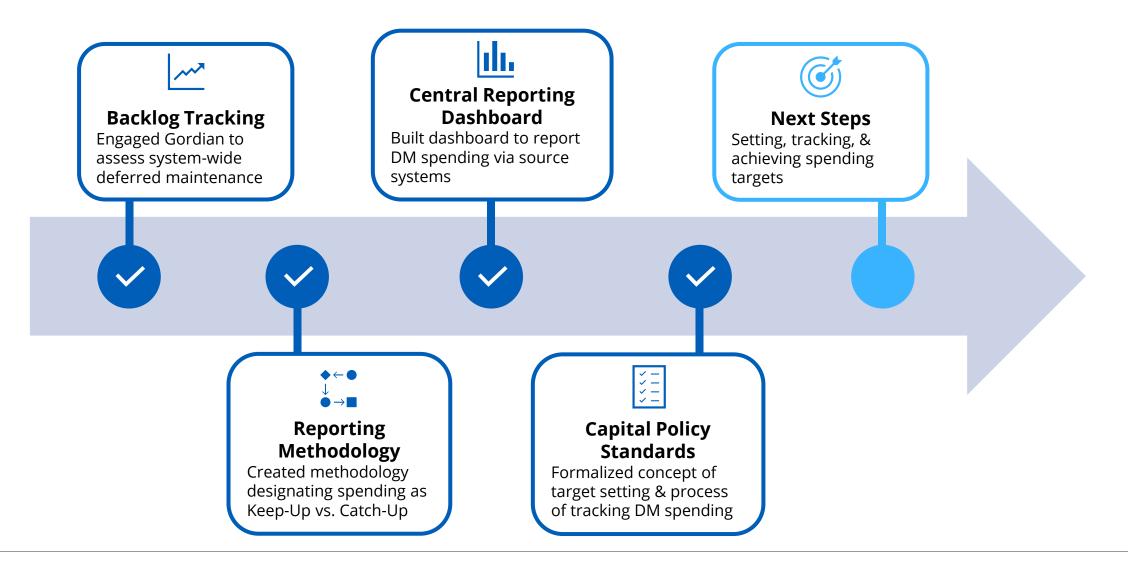
Why do we do it?

- ✓ To identify and prioritize capital needs
- ✓ To evaluate available sources of funding
- ✓ To understand the financial impact and timing of needs, informing the 5-year financial forecast
- ✓ To promote effective communication with stakeholders on capital needs and borrowing plans

Who is involved?

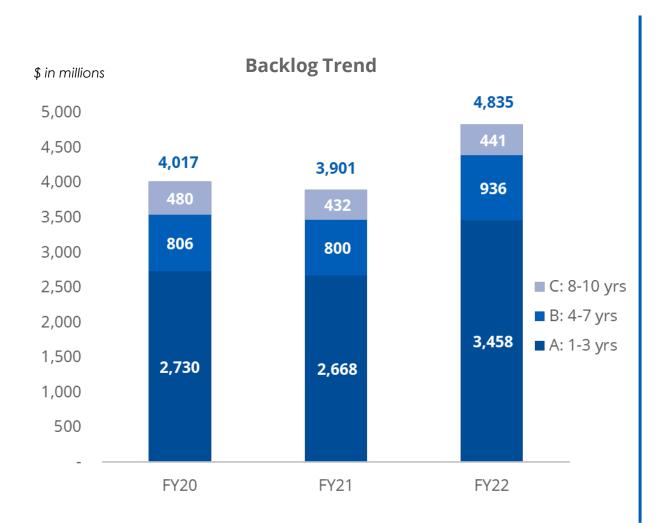
- ✓ President's Office
- ✓ Campuses
- ✓ UMass Building Authority (UMBA)
- ✓ Gordian (formerly Sightlines)
 - UMass contracts with Gordian to obtain the data and contextual understanding of the deferred maintenance backlog via an annual assessment and report

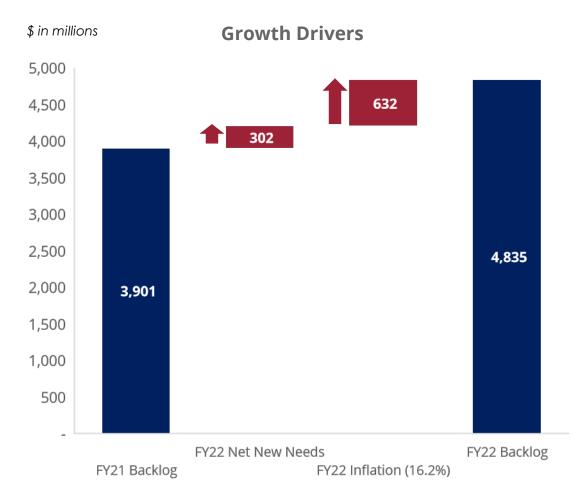
Deferred Maintenance – Progress to Date



Deferred Maintenance Backlog

Inflation creates challenges for reducing deferred maintenance

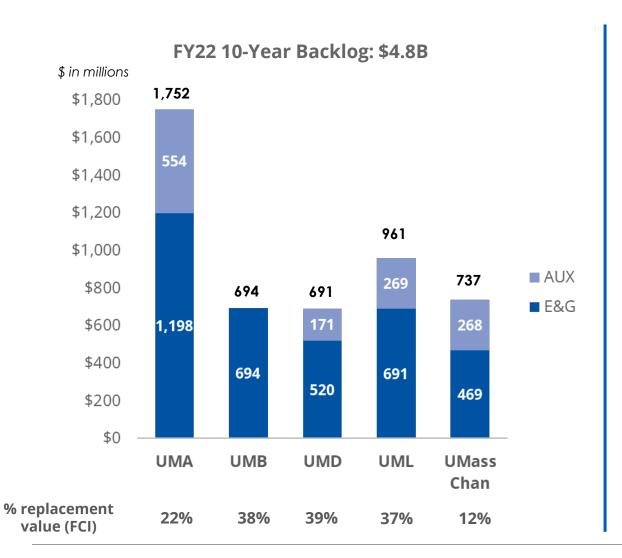


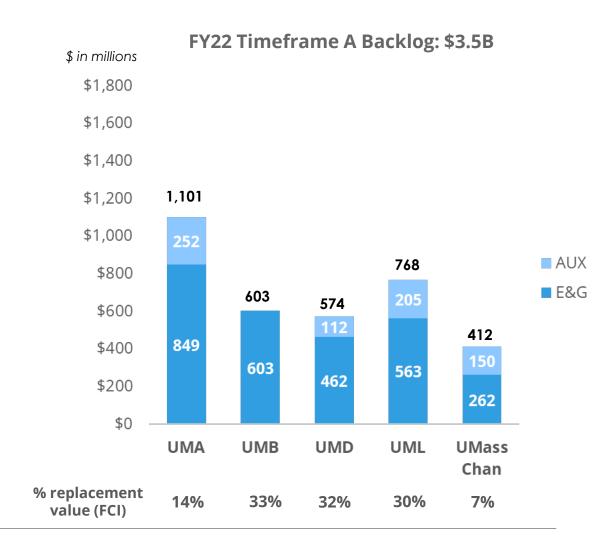




Deferred Maintenance Backlog

10-year needs total \$4.8 billion; needs coming due in 1-3 years total \$3.5 billion

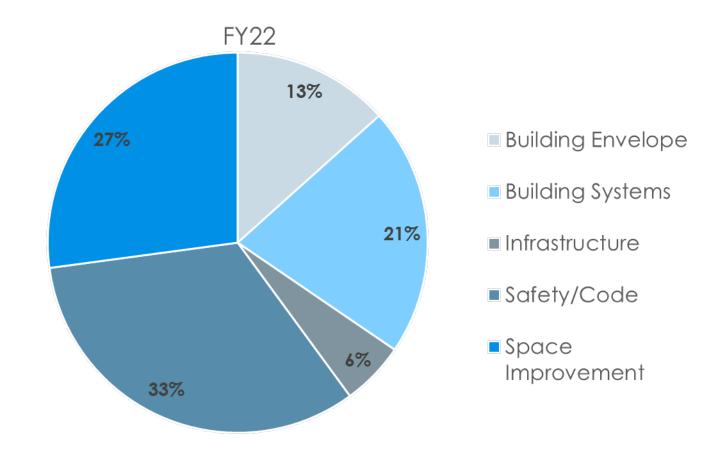




Deferred Maintenance Backlog: by Type

The 1-3 years needs total ~\$3.5 billion; consistent with Gordian higher education clients.

- Building Envelope: Exterior shell components that are exposed to the outdoors
- Building Systems: Mechanical equipment and components
- Infrastructure: Includes grounds and utility needs
- Safety/Code: Code compliance, institutional safety, and accessibility need
- Space Improvement: Interior shell repairs



Deferred Maintenance - Annual Investment

Establishing Definitions and Setting Targets Based on Industry Best Practice

Keep Up:

- Defined as the annual investment needed to ensure buildings perform properly and reach their useful lives.
- Includes small operating projects (<\$20k) and preventive/proactive maintenance funded from a recurring funding source.

Catch Up:

- Defined as major capital projects funded by one-time funds such as reserves, bond proceeds, and State resources (also typically bond funds).
- Large backlog that requires funding over a specified time period.

Annual Investment Targets:

- Keep Up defined as the annual minimum investment required to prevent the deferred maintenance backlog from growing. Gordian calculates the target by discounting the total cost necessary to replace each building component at the completion of its useful life.
- Catch Up defined as the annual investment needed to eliminate the backlog over a specified time period. This
 target is still to be determined.

Deferred Maintenance - Annual Investment

Central Reporting
Dashboard
Built dashboard to report
DM spending via source

\$100 M

\$119 M

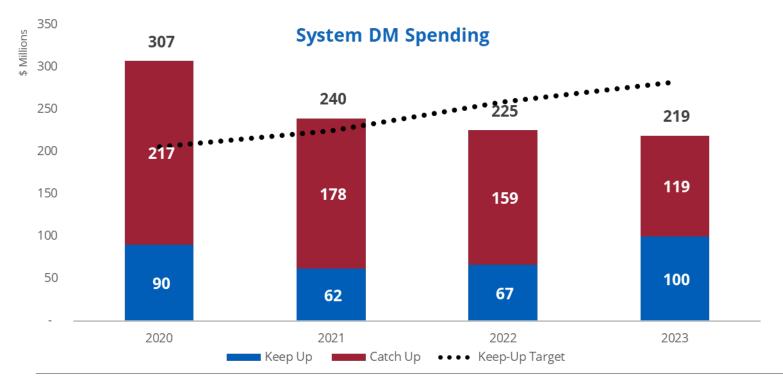
\$282 M

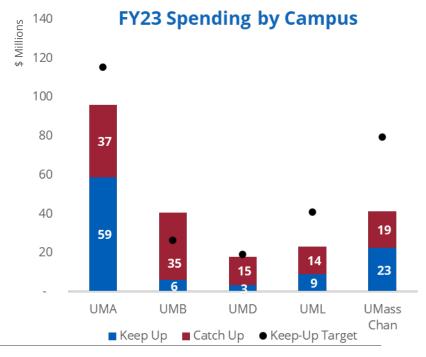
\$322 M



37% of target









Spending Key Actual <u>Target</u>

Note: UMass Chan data campus-reported; not derived from dashboard

Deferred Maintenance – Next Steps



Enhancements planned for reporting dashboard in FY24; strategies required to increase investment

Deferred Maintenance Dashboard v2.0

UMBA

Incorporate
 UMBA capital
 expenses via
 PeopleSoft,
 eliminating
 manual process

Operating Expenses

 Incorporate campus operating facility maintenance expenses

UMass Chan

 Create methodology to incorporate UMass Chan DM spending



Strategy

Increasing Investment

Framework for:

 Setting campus targets & investing in deferred maintenance

Capital Project Approvals

Approving Authority

Board of Trustees

- \$10M+ total project cost, or
- \$2M+ total project cost and requires debt

President

- \$2M-\$10M total project cost
- Does not include debt

Campus

• <\$2M total project cost</p>

Project Status

Authorized

 Initial authorization from Board or President (Vote 1)

Approved

 Final approval from Board or President (Vote 2 & Vote 3)

Conceptual (not yet authorized)

 Priority projects planned but not yet authorized (Campus strategic, master and energy plans)

Funding Sources Defined

University Sources

Debt

Borrowed through UMBA, MHEFA or WCCC; borrowing campuses are responsible for annual debt service payments

Local

Reserves or funds programmed within a campus's operating budget

External

Fundraising or grants from federal, local or private sources

Non-University Sources

State

Borrowed and appropriated by the State through the strategic framework for higher education capital investment

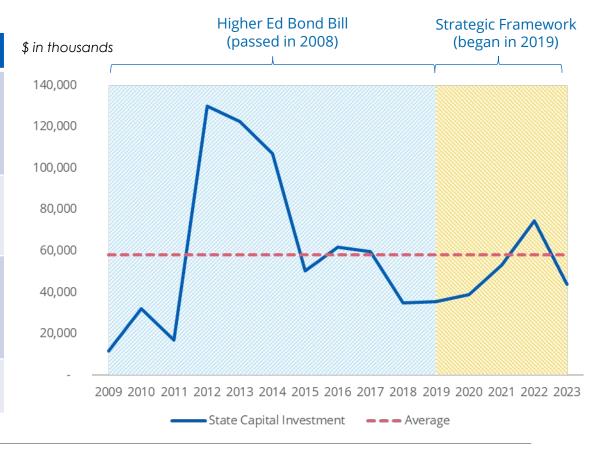
Alternative

Contractual agreements between the University and a private entity to facilitate the construction, operation, and/or financing of a capital project

State Capital Investment

 Executive Office for Administration & Finance develops an annual statewide capital plan, approves projects funded by University debt and, through the Division of Capital Asset Management & Maintenance, manages state funded projects.

	State Funding	
Major Projects	Major renovation, demolition, or replacement of existing facilities	\$75M UMA Computer Sciences; \$75M UMB SDQD; \$37M UML Olney Renovation
Critical Repairs	Renewal/repair/replacement of equipment, systems and infrastructure	\$82M commitment FY24 – FY28 (~\$16.4M annually)
Accelerated Infrastructure	Repairs to HVAC, building envelopes, and elevators, to improve functionality and efficiency	\$81M UMD LARTS Renovation
Fair Share	Higher Ed deferred maintenance capital program	\$50M for all of Higher Ed



Capital Plan Summary

Summary of Changes: FY24 – FY28 Capital Plan



33 new projects

1 project for Board authorization 32 projects for President authorization



2 completed projects

2 projects with Board authorization0 projects with President authorization



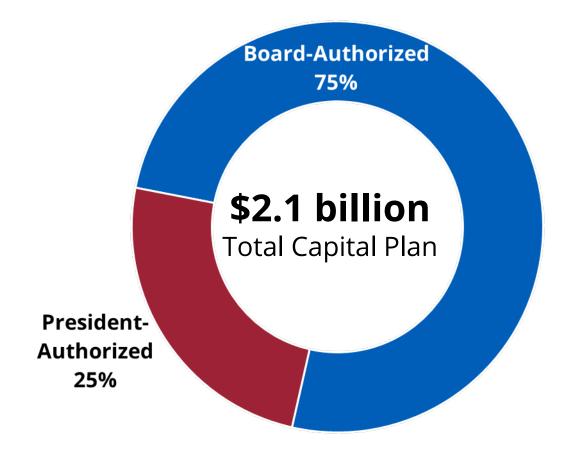
5 archived projects

3 projects with Board authorization 2 project with President authorization



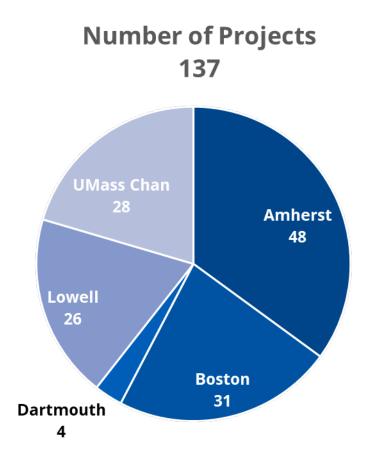
\$170.1 million

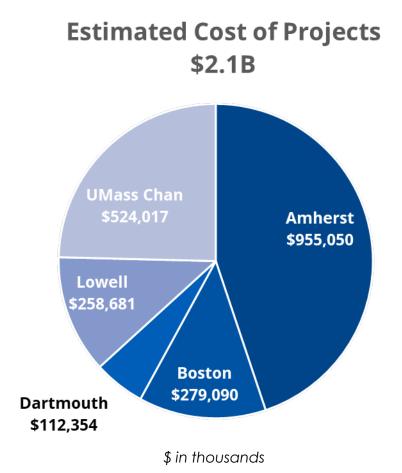
net increase in projects



Capital Plan

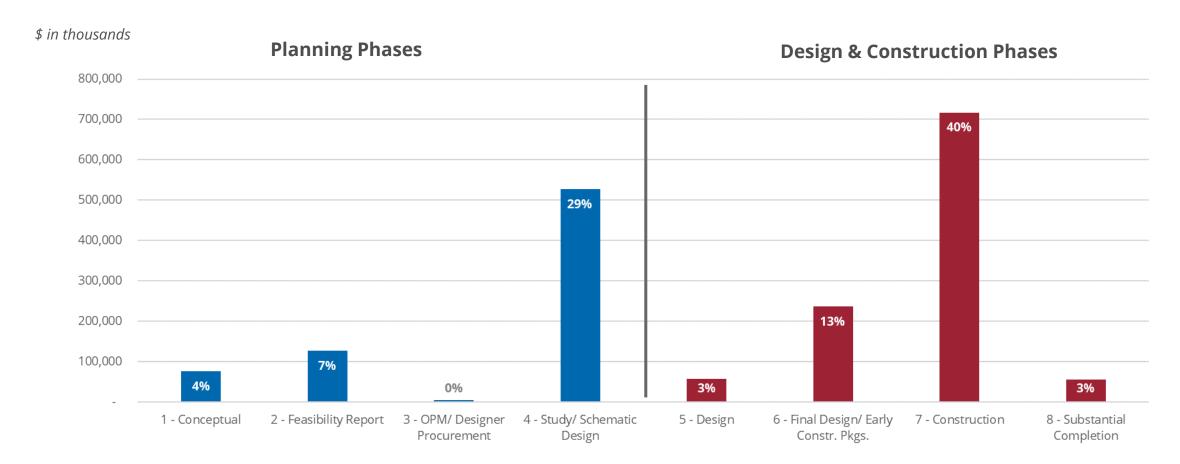
Current capital plan includes 137 projects totaling \$2.1 billion.





Project Phases Dashboard

43% of projects are in construction or substantially complete (phases 7 & 8).

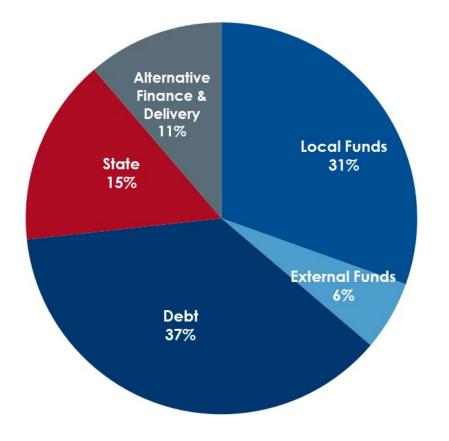


Note: Phases 1-4 are authorized with Vote 1. Phases 5-9 are approved with Vote 2. Phase 9 is not shown, as it indicates completion. Data as of 9/2023. Percentages based on project cost. Alternative financing & delivery projects excluded.



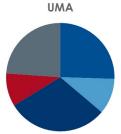
Funding Sources Dashboard

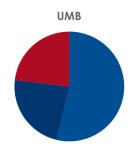
73% of Capital Plan funded by University resources.

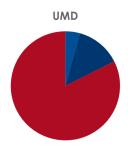


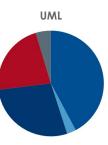
₹	in	thn	IICA	nds

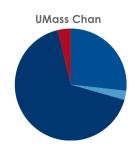
Funding Source	Total Capital	% Total
runding source	Plan	% Total
Local Funds	648,711	30%
External Funds	122,192	6%
Debt	789,432	37%
Subtotal University Funding	1,560,334	73%
State	328,857	15%
Alternative Finance & Delivery	240,000	11%
Subtotal Non-University Funding	568,857	27%
TOTAL Authorized Projects	2,129,191	











Project Spending Dashboard

30% of Capital Plan spending has occurred; spending to date varies by source.

<u>Capital Plan = \$2.1 billion</u>

Total Funding Spent, 30%

Total Funding Remaining, 70%

Debt = \$789 million

Issued Bonds, 62%

Additional Bonds Required, 38%

Local/External = \$771 million

Local/External Funding Spent, 14%

Local/External Funding Remaining, 86%

State = \$328 million

State Funding Spent, 27%

State Funding Remaining, 73%

Approved

Note: Spending through June 2023. Projects in phases 9A and 9B have been archived due to completion.



Project Key



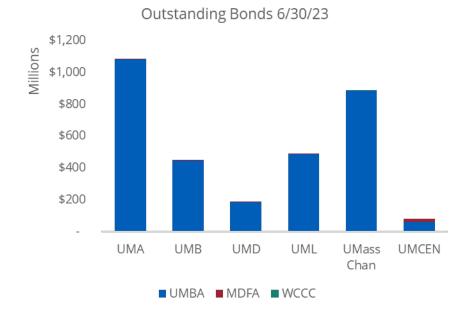


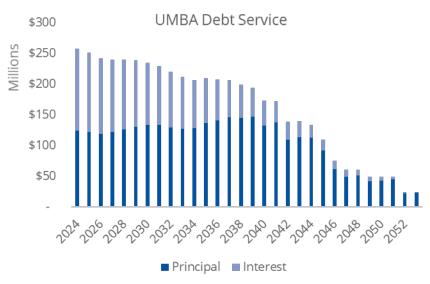
University Outstanding Debt

 The University had \$3.2 billion in outstanding bonds as of 6/30/23

- University debt consists of UMBA, MDFA, & WCCC bonds:
 - UMBA debt = \$3.15 billion
 - MDFA debt = \$20.4 million
 - WCCC debt = \$425 thousand

62.4% of outstanding UMBA bonds mature within
 15 years





Commercial Paper Dashboard

- UMBA established a \$200 million Commercial Paper (CP) program in August 2013.
- Program was established to further UMBA's and the University's efforts to establish a "just in time" borrowing program to fund the University's capital plan as needed during construction periods.
- Long term bond issuance planned for FY24 to maintain capacity.
- Total CP represents a portion of the additional borrowing required to complete the current capital plan.

\$ in thousands						
Campus	CP Issued	FY24 Q1	FY24 Q2	FY24 Q3	FY24 Q4	Total
UMA	0	0	11,900	24,510	45,400	81,810
UMB	41,000	0	5,600	6,218	0	52,818
UMD	0	0	0	0	0	0
UML	6,250	0	0	0	0	6,250
UMass Chan	0	0	0	0	0	0
Total	47,250	0	17,500	30,727	45,400	140,878

Next Steps

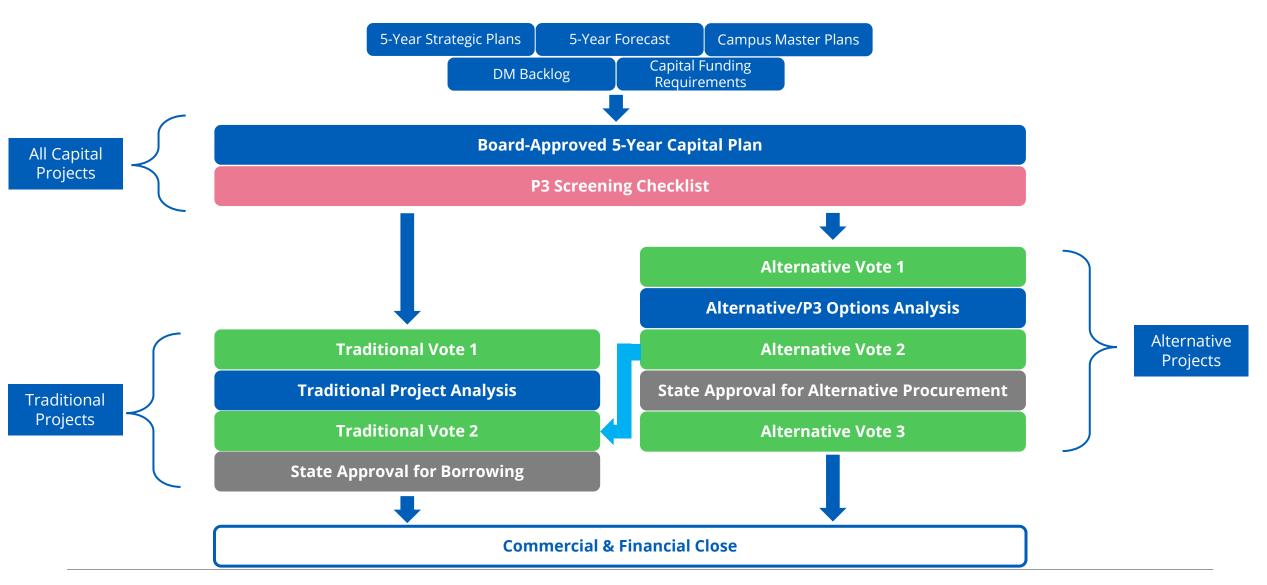
- Recommend approval of the capital plan and project changes:
 - Vote 1: 1 project (Amherst) totaling \$24 million
 - North Campus Energy Exchange Center
 - <u>Vote 2</u>: 3 projects (UMass Chan) totaling \$50.7 million
 - BW Mechanical Penthouse \$11.0M; BW Substations \$13.5M; SW Substations \$12.0M
- Capital planning policy and monitoring include sufficient safeguards to ensure financial sustainability
- Work underway on 5-year financial forecast and key ratios will be updated
 - Coordination between UMBA, the President's Office and Campuses required to properly reflect borrowing needs, timing and structure into financial forecast
- Continue refining dashboard using source system data to track deferred maintenance spending and assessing impact on backlog
- Continued advocacy for State and Federal resources to support capital plan and deferred maintenance needs

Appendices

- Capital Policy Overview
- Dashboard Data
- Conceptual (Not Yet Authorized) Projects
- Sustainability
- Real Estate & Asset Management
- Campus Data
- Project Votes

Capital Policy Overview

Capital Approval Process



Definition of Phases

- 1. Conceptual Initial project identification that there is a need by Campus, possibly from Master Plan.
- 2. <u>Feasibility Report</u> Developed by the Campus to identify and establish initial project scope, justification, preliminary program, size, location, deferred maintenance, enabling projects, schedule and project budget. Funding sources identified.
- 3. Owner's Project Manager / Designer Procurement Owner's Project Manager (OPM) and Designer selection and award.
- 4. <u>Study / Schematic Design</u> Project Study; Program development/verification; Schematic Design. Final scope determined with estimated construction cost (ECC), total project cost (TPC) and schedule defined.
- 5. <u>Design</u> Project design continues through Design Development and Construction Document phase.
- 6. <u>Final Design / Early Construction Packages</u> Completion of design, bid phase, construction mobilization, early construction packages commence, establish Guaranteed Maximum Price (GMP).
- 7. <u>Construction</u> Project is under construction.
- 8. Substantial Completion Final 1% of construction, punch list, final commissioning, certificate of occupancy, closeout, final report.
- 9. A. <u>Construction Complete</u> Construction on the project is complete however bills continue to be paid on the project so reporting in the database continues.
- 9. B. Financially Complete All construction and bills associated with the project are complete and the project can be archived in the database.

Key Financial Ratios Defined

<u>**Debt burden**</u> – Compares the relative cost of borrowing to overall expenditures

Debt service (P&I)

Total expenses

<u>Debt service coverage</u> – Measures the ability to make debt service payments from annual operations

(Total revenues – total expenses) + depreciation + interest

Debt service (P&I)

<u>Financial Leverage Ratio</u> – Measures the ability to repay bondholders from wealth that can be accessed over time or for a specific purpose

Total Cash & Investments

Total Adjusted Debt

Dashboard Data

FY24-FY28 Capital Plan Summary: Approved/Authorized Projects

\$ in thousands	ВОТ	Authorized	Preside	nt Authorized	d Total Authorize		
Campus	Projects	Project Cost	Projects	Project Cost	Projects	Project Cost	
UMA	17	785,270	31	169,780	48	955,050	
UMB	2	138,824	29	140,266	31	279,090	
UMD	2	101,368	2	10,986	4	112,354	
UML	4	160,446	22	98,235	26	258,681	
UMass Char	n 7	421,574	21	102,443	28	524,017	
University	32	\$1,607,481	105	\$521,710	137	\$2,129,191	

As of 9/2023



Project Phases Dashboard: Traditional Projects

 There are 9 pre-defined project phases. Each project has been categorized in a phase ranging from conceptual to substantial completion and eventually completed.

\$ in thousands

Traditional Projects:		UMA		UMB		UMD		UML		UMass Chan		Total
Project Phase	#	\$	#	\$	#	\$	#	\$	#	\$	#	\$
1 - Conceptual	0	-	2	9,987	1	7,500	6	28,500	3	30,340	12	76,327
2 - Feasibility Report	6	37,750	12	59,439	0	-	7	29,500	0	-	25	126,689
3 - OPM/Designer Procurement	0	-	0	-	0	-	1	5,000	0	-	1	5,000
4 - Study/Schematic Design	14	250,500	8	42,002	1	97,000	2	129,875	2	8,000	27	527,377
Authorized Subtotal	20	\$288,250	22	\$111,428	2	\$104,500	16	\$192,875	5	\$38,340	65	\$735,393
5 - Design	5	31,000	0	-	0	-	1	3,000	5	23,900	11	57,900
6 - Final Design/Early Constr. Pkgs.	5	178,420	2	9,398	0	-	1	3,540	7	45,090	15	236,448
7 - Construction	12	115,730	6	158,264	1	4,368	6	47,266	8	391,567	33	717,194
8 - Substantial Completion	3	26,850	0	-	1	3,486	0	-	3	25,120	7	55,456
Approved Subtotal	25	\$352,000	8	\$167,661	2	\$7,854	8	\$53,806	23	\$485,677	66	\$1,066,998
Total Traditional Projects	45	\$640,250	30	\$279,090	4	\$112,354	24	\$246,681	28	\$524,017	131	\$1,802,391

Alternative Finance & Delivery: Public-Private Partnerships

\$ in thousands		UMA		UMB		UMD		UML		UMass Chan		Total
P3 Projects	#	\$	#	\$	#	\$	#	\$	#	\$	#	\$
Vote 1	1	13,000	1	-	0	-	1	-	0	-	3	13,000
Vote 2	0	-	0	-	0	-	1	12,000	0	-	1	12,000
Vote 3	2	301,800	0	-	0	-	0	-	0	-	2	301,800
Total P3 Projects	3	\$314,800	1	\$0	0	\$(0 2	\$12,000	0	\$0	6	\$326,800

\$ in thousands		UMA		UMB		UMD		UML		UMass Chan		Total
Total Authorized Projects	#	\$	#	\$	#	\$	#	\$	#	\$	#	\$
Vote 1	21	\$301,250	23	\$111,428	2	\$104,500	17	\$192 <i>,</i> 875	5	\$38,340	68	\$748,393
Vote 2	25	\$352,000	8	\$167,661	2	\$7,854	9	\$65,806	23	\$485,677	67	\$1,078,998
Vote 3	2	\$301,800	0	\$0	0	\$0	0	\$0	0	\$0	2	\$301,800
Total Authorized Projects	48	\$955,050	31	\$279,090	4	\$112,354	26	\$258,681	28	\$524,017	137	\$2,129,191





Changes From Previous Plan

Crosswalk of plan changes since last biennial plan update (September 2021)

Date	Starting Plan Total	Projects Added	Cost Changes	Completed/ Archived	Ending Plan Total	Net Change
9/2021					1,864,948,473	
12/2021	1,864,948,473	222,920,000	16,980,000	(91,750,000)	2,013,098,473	148,150,000
4/2022	2,013,098,473	21,920,000	36,995,707	(64,665,022)	2,007,349,158	(5,749,315)
6/2022	2,007,349,158	110,650,000	(11,413,510)	(195,520,000)	1,911,065,648	(96,283,510)
9/2022	1,911,065,648	41,250,000	(3,444,500)	(84,000,000)	1,864,871,148	(46,194,500)
12/2022	1,864,871,148	48,000,000	20,100,000	(19,700,000)	1,913,271,148	48,400,000
4/2023	1,913,271,148	71,250,000	(6,320,000)	(45,000,000)	1,933,201,148	19,930,000
6/2023	1,933,201,148	22,625,254	12,736,173	(9,500,000)	1,959,062,575	25,861,427
9/2023	1,959,062,575	161,342,984	146,310,902	(137,525,000)	2,129,191,461	170,128,886





Conceptual (Not Yet Authorized) Projects

Campus Master Planning

- Master plans provide a framework for campus development & capital improvements
- Master planning engages key stakeholders including students, staff, faculty and external partners in how to best meet campus needs into the future
- The most recent master plans for each campus were published / updated:

Campus	Master Plan	Energy	Carbon/Climate
Amherst	2012	2015	2021
Boston	2022	2022	2014 (climate resiliency plan)
Dartmouth	2017	2021	2020
Lowell	2023	2021	2021
UMass Chan	2019	2019 (Power plant master plan refresh in progress)	2021 (Decarbonization study in progress)

FY24-FY28 Capital Plan Summary: Conceptual (Not Yet Authorized) Projects

- Capital projects for future consideration that are consistent with campus master and strategic plans.
- Project costs generally reflect an order of magnitude based on current assumptions for potential scope & size, typical construction costs for similar building type & use, and a multiplier for soft costs & contingencies.
- Projects and related costs have not yet been vetted by studies, programming, or detailed cost estimates.
- Projects may not proceed without authorization by the Board or President, identification of a funding source, and inclusion in the financial forecast.

\$ in thousands	Conceptual (Not Yet Authorized)		
Campus	Projects	Project Cost	
UMA	20	\$1,151,000	
UMB	3	\$633,000	
UMD	14	\$227,865	
UML	17	\$800,400	
UMass Chan	11	\$99,825	
University	65	\$2,912,090	

Sustainability

University & State are Aligned on Energy Efficiency Goals

Significant investment required to meet these goals.

University Priorities:

- Board adopted Sustainability policy in 2016 with strategies around reducing carbon emissions and energy use; increasing use of renewable energy
- University leads in new construction and renovations with 35 buildings LEED certified;
 35% of statewide LEED certifications
- Partnership with DOER in emissions reduction efforts
- The 5 UMass campuses together contribute 43% of total Lead By Example portfolio onsite fossil fuel emissions, meaning these campuses play a significant factor in overall portfolio progress

State Priorities:

- Executive Order 594 signed in April 2022; directing state agencies to reduce greenhouse gas emissions and improve energy efficiency toward net zero goal by 2050
- Focus on existing buildings, reducing onsite fossil fuel consumption and optimizing building performance
- Requires new construction to have efficient electric heating/cooling/hot water, be LEED Silver or higher, and perform 20% better than existing energy code requirements

State Investment Required to Meet Goals

Campuses engaged in energy & sustainability master planning efforts and coordinating with State

- **Funding**: will require state investment to decarbonize campus energy infrastructure at the pace required to meet DOER's updated goals
 - For example, electrifying campus heating and cooling systems to meet emission goals requires investments in new utility infrastructure on all 5 campuses estimated cost \$1 billion+
- Infrastructure: concerns on the ability of the ISO New England Grid to keep pace with demand while ensuring the reliability and resiliency for business continuity
- <u>Deferred Maintenance Needs</u>: significant backlog impacts energy efficiency; requires a
 partnership for funding to address building envelope and energy efficiency projects to
 reduce energy demand and address long-standing capital needs

Real Estate & Asset Management

Real Estate & Asset Management

With 518 buildings and 27.2 million gross square feet of space, the University and UMBA have a complex and extensive real estate profile that needs to be actively managed.

 University mission built on research and education; mission cannot be reached without state of the art facilities.

Regularly evaluating real estate assets; with the advice of industry experts, assesses
opportunities to acquire real estate, change the use of existing real estate and dispose
and monetize property, when in the best long term interest of the University.

 Campuses have acquired buildings and land in different ways such as donations, State resources, and University resources including debt.

Campus Data

Amherst

- Relationship to Campus Strategic & Master Plans:
 - UMass Amherst relies on comprehensive academic program and space utilization studies to inform the
 implementation of the Master Plan and capital priorities. The capital plan provides for new and renovated
 facilities necessary to compete at the national level to attract and retain top faculty and students, conduct cutting
 edge research, and ensure academic success of a diverse student body.
- Focus on Deferred Maintenance:
 - The campus balances investments across deferred maintenance, modernization, and new construction so as to achieve the greatest possible return on investment and broadest improvement in physical capacity. The campus had eliminated more than \$560M of DM since 2009 through a combination of renewal and demolition projects but realized a recent increase in the backlog due in part to the deferral of projects during the pandemic. The current plan continues a strong focus on DM and addresses priority buildings using data from Gordian and other studies.
- Commitment to Sustainability:
 - The campus established a Carbon Mitigation Taskforce and completed a comprehensive study to develop a road map towards carbon neutrality. Campus projects are guided by carbon mitigation strategies recommended in the study. The campus also leverages a strategic partnership with the regional utility provider to help incentivize energy efficiency in all projects. While our capital planning integrates sustainability into all of our decisions, achieving substantial progress towards carbon neutrality will require significant external funding.

Amherst: 48 Projects; \$955M; 45% of Capital Plan

22% of Projects in Construction or Substantial Completion

Projects by Phase 1 - Conceptual 18%

28%

39%





■3 - OPM/Designer Procurement

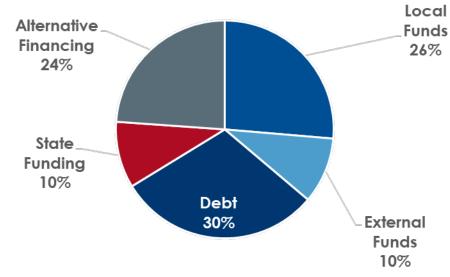


6 - Final Design/Early Constr. Pkgs.

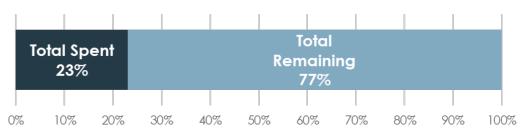
7 - Construction

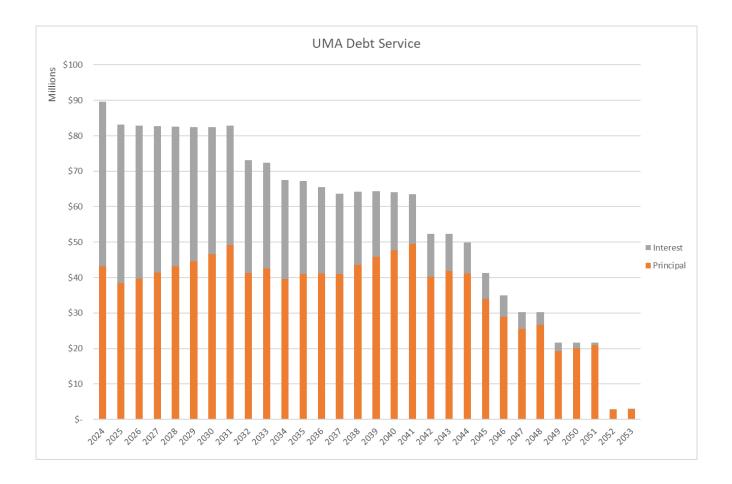
■8 - Substantial Completion

Funding Sources



Project Spending





	Actual			
	FY2019	FY2020	FY2021	FY2022
Debt Service Burden (%)	6.5%	6.4%	3.7%	5.4%
Debt Service Coverage (x)	2.3	2.0	3.2	3.8
Financial Leverage (x)	0.71	0.65	0.80	0.93

n
%
)
2

Budget	Forecast			
FY2024	FY2025	FY2026	FY2027	FY2028
5.2%	5.2%	5.4%	5.4%	5.3%
2.7	2.7	2.6	2.6	2.5
0.76	0.79	0.80	0.82	0.87

Amherst Projects: Board

Traditional Projects				
Project	Adjusted Cost (\$)	Project Phase	Status	
Thompson Deferred Maintenance	2,250,000	2 - Feasibility Report	Authorized	
PVTA Bus Garage Expansion	11,000,000	4 - Study / Schematic Design	Authorized	
Engineering Building	125,000,000	4 - Study / Schematic Design	Authorized	
School of Public Health and Health Sciences Renovations	43,000,000	4 - Study / Schematic Design	Authorized	
North Campus Energy Exchange Center	24,000,000	4 - Study / Schematic Design	Authorized	
Faculty Hire Renovations	15,000,000	6 - Final Design / Early Construction Packages	Approved	
Office/Lab/Academic Renovations	25,620,000	6 - Final Design / Early Construction Packages	Approved	
Computer and Information Sciences Building	125,000,000	6 - Final Design / Early Construction Packages	Approved	
Energy Improvements	16,700,000	7 - Construction	Approved	
Dubois 6th/7th Floor Renovation	8,000,000	7 - Construction	Approved	
Goodell Renovation	50,000,000	7 - Construction	Approved	
Replace Oil Filled Transformers	2,000,000	7 - Construction	Approved	
Lederle Math Renovation	7,800,000	7 - Construction	Approved	
Goessmann, SPHHS Renovations	15,100,000	8 - Substantial Completion	Approved	
Total	470,470,000			

Alternative Finance & Delivery Projects				
Project	Adjusted Cost (\$)			
Thermal Energy Storage Tank	13,000,000			
University Village Apartments	73,800,000			
Housing Expansion	228,000,000			
Total	314,800,000			

Amherst Projects: President

President Projects					
Project	Adjusted Cost (\$)	Project Phase	Status		
New Faculty Hire Renovations	8,000,000	2 - Feasibility Report	Authorized		
Deferred Maintenance and Campus Infrastructure	8,000,000	2 - Feasibility Report	Authorized		
Class Lab Renovations	5,000,000	2 - Feasibility Report	Authorized		
Center for Early Education and Care	9,500,000	2 - Feasibility Report	Authorized		
Instructional Space Renovations	5,000,000	2 - Feasibility Report	Authorized		
Johnson Residence Hall DM	6,000,000	4 - Study / Schematic Design	Authorized		
Lederle Lab Renovation	3,000,000	4 - Study / Schematic Design	Authorized		
Utilities & Infrastructure	9,000,000	4 - Study / Schematic Design	Authorized		
JQA Student Experience Renovations	3,000,000	4 - Study / Schematic Design	Authorized		
Utility Storage Tanks	2,500,000	4 - Study / Schematic Design	Authorized		
Van Meter Roof Rehabilitation	3,000,000	4 - Study / Schematic Design	Authorized		
Water Engineering Technology Laboratories	6,000,000	4 - Study / Schematic Design	Authorized		
Gloucester Marine Station Improvements	3,000,000	4 - Study / Schematic Design	Authorized		
Southwest Lowrise Tunnel Renovation	4,000,000	4 - Study / Schematic Design	Authorized		
Curry Hicks Cage Renovation	8,000,000	4 - Study / Schematic Design	Authorized		
Lederle Chemistry Teaching Laboratories	9,000,000	5 - Design	Approved		
Pavilion	7,000,000	5 - Design	Approved		
Mullins Dehumidification	2,250,000	5 - Design	Approved		
Mullins Chillers	5,750,000	5 - Design	Approved		
Roof Replacements	7,000,000	5 - Design	Approved		
JQA Life Safety Upgrades & Renovation	9,000,000	6 - Final Design / Early Construction Packages	Approved		
Housing Deferred Maintenance	3,800,000	6 - Final Design / Early Construction Packages	Approved		
Sidewalks/Roads/Landscape	5,000,000	7 - Construction	Approved		
Memorial Hall DM	2,000,000	7 - Construction	Approved		
Baker Deferred Maintenance	2,000,000	7 - Construction	Approved		
Washington and Kennedy Residence Halls Life Safety Upgrades	5,000,000	7 - Construction	Approved		
Coolidge Life Safety Upgrades	8,000,000	7 - Construction	Approved		
Whitmore 3rd Floor Renovations	3,000,000	7 - Construction	Approved		
Washington & Kennedy Resident Halls Life Safety Upgrades Phase 2	6,230,000	7 - Construction	Approved		
Wareham Cranberry Station	7,750,000	8 - Substantial Completion	Approved		
Brett Residence Hall DM	4,000,000	8 - Substantial Completion	Approved		
Total	169,780,000				







Amherst Projects: Conceptual (Not Yet Authorized)

Conceptual (Not Yet Authorized) Projects			
Project	Adjusted Cost (\$)		
Flint Renovations	21,000,000		
Campus Infrastructure	50,000,000		
Lederle Research Center Repairs and Renovations	45,000,000		
Memorial Hall Renovations	20,000,000		
Morrill Science Ctr Renovations	50,000,000		
Residence Hall Renovation/Replacement	175,000,000		
Instructional and Research Facilities	25,000,000		
Life Science Laboratories Phase 3	100,000,000		
Fine Arts Center Loading Dock	10,000,000		
Athletics Facilities Upgrades	50,000,000		
Academic/Classroom/Office Renovations Pool	50,000,000		
Food Science Renovation/Expansion	30,000,000		
Stem Facilities Renewal	100,000,000		
Carbon Zero Plan Initiatives	100,000,000		
Deferred Maintenance	100,000,000		
Life Science Laboratories Fitout	15,000,000		
Tobin Deferred Maintenance and Renovation	20,000,000		
Franklin Dining Commons Reno/Addition	40,000,000		
Housing Swing Space to Enable DM Work	75,000,000		
Indoor and Outdoor Student Recreation Program Expansion	75,000,000		
Total	1,151,000,000		

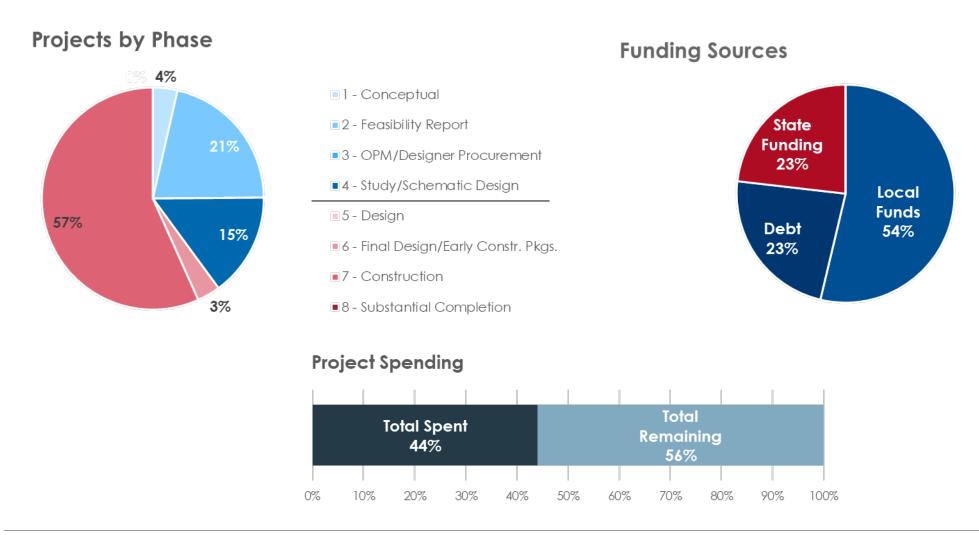
- Capital projects for future consideration that are consistent with campus master and strategic plans.
- Project costs generally reflect an order of magnitude based on current assumptions for potential scope & size, typical construction costs for similar building type & use, and a multiplier for soft cost & contingencies.
- Projects and related costs have not yet been vetted by studies, programming, or detailed cost estimates.
- Projects may not proceed without authorization by the Board or President, identification of a funding source, and inclusion in the financial forecast.

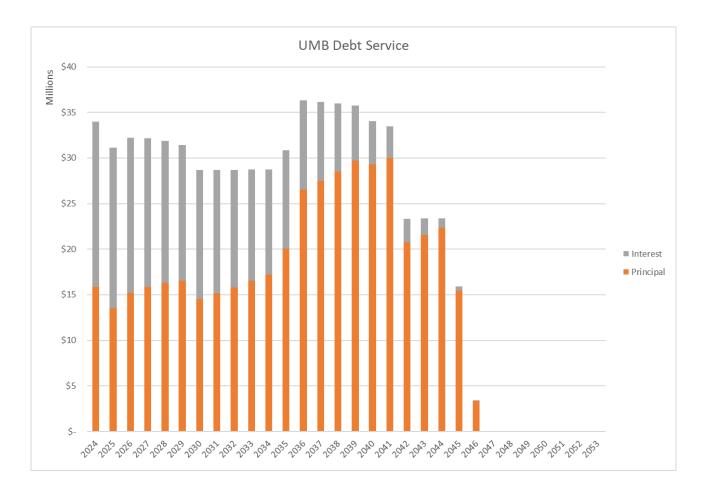
Boston

- Relationship to Campus Strategic & Master Plans:
 - The last major component of the 2009 Boston Campus Master Plan, the SDQD project, is nearing completion.
 - Boston has completed a new Campus Master Plan to set the course for the next decade plus.
 - New capital projects are focusing on critical deferred maintenance and compliance/safety related issues, with a particular emphasis on Title IX compliance enhancing initiatives in Athletics.
 - Federal funds have been secured to complete a programmatic study and construct a Home Care Digital and Simulation Lab for the Manning College of Nursing and Health Sciences.
- Focus on Deferred Maintenance:
 - Boston's current capital projects are focusing on identified deferred maintenance in some of our older facilities.
 - Projects are focusing on facades, primary transformers, building entrances, HVAC, fire alarms and building controls upgrades.
- Commitment to Sustainability:
 - Boston continues its focus on sustainability and resiliency and has completed a Campus Energy Carbon Master Plan to guide the Campus toward
 net zero by 2050 and to meet the interim milestone goals set by the State.
 - A major overhaul and expansion of capacity of the Campus' Salt Water Pump House and harbor cove dredging project has been launched to utilize clean, green sources of cooling and potentially heating.
 - In addition to over 1mw of solar capacity, the Campus has added 500kw of battery storage that can be fed back into the electrical distribution.

Boston: 31 Projects; \$279M; 13% of Capital Plan

57% of Projects in Construction or Substantial Completion





Actual				
Key Ratio	FY2019	FY2020	FY2021	FY2022
Debt Service Burden (%)	6.9%	7.5%	4.2%	6.6%
Debt Service Coverage (x)	1.6	1.7	4.0	1.9
Financial Leverage (x)	0.32	0.34	0.40	0.43

Budget	Q3 Projection
F	Y2023
6.8%	7.1%
1.7	1.7
0.63	0.47

Budget	Forecast			
FY2024	FY2025	FY2026	FY2027	FY2028
6.7%	6.3%	6.2%	6.1%	5.9%
1.8	2.2	2.3	2.3	2.3
0.55	0.64	0.68	0.73	0.78

Boston Projects: Board and P3

Traditional Projects				
Project	Adjusted Cost (\$)	Project Phase	Status	
Demolish Substructure, Science Center, and Pool (Master Plan Phase I)	138,823,688 7 - Co	nstruction	Approved	
Total	138,823,688			

Alternative Finance & Delive	ery Projects
Project	Adjusted Cost (\$)
Calf Pasture Pump House	-
Total	-





Boston Projects: President

President Projects					
Project	Adjusted Cost (\$)	Project Phase	Status		
Replace PVC Roof at Service & Supply Building	2,330,628	1 - Conceptual	Authorized		
Campus Center Roof Replacement	7,656,000	1 - Conceptual	Authorized		
Utilities - Pumphouse & Cooling Capacity	9,000,000 2	2 - Feasibility Report	Authorized		
Healey Library Building Fire Protection	8,110,000	2 - Feasibility Report	Authorized		
Utilities SWPH Mechanical Repairs/Dredging	6,000,000	2 - Feasibility Report	Authorized		
Replace Primary Transformer in McCormack	3,079,741	2 - Feasibility Report	Authorized		
Fire Alarm System Upgrades (McCormack)	5,742,923	2 - Feasibility Report	Authorized		
Fire Alarm System Upgrades (Quinn)	2,255,478	2 - Feasibility Report	Authorized		
Fire Alarm System Upgrades (Service & Supply)	1,902,667	2 - Feasibility Report	Authorized		
Fire Alarm System Upgrades (Wheatley)	5,945,848	2 - Feasibility Report	Authorized		
Fire Alarm System Upgrades (Healey)	7,165,070	2 - Feasibility Report	Authorized		
Fire Alarm System Upgrades (Clark)	3,892,070	2 - Feasibility Report	Authorized		
Replace Primary Transformer in Wheatley		2 - Feasibility Report	Authorized		
Replace Primary Transformer in Utility Plant	3,551,226	2 - Feasibility Report	Authorized		
Façade Repairs - Phase 1A	2,700,000	4 - Study / Schematic Design	Authorized		
Clark Softball Field Renovations (Title IX)	7,960,000	4 - Study / Schematic Design	Authorized		
Healey Library Transformer Replacement	4,096,150	4 - Study / Schematic Design	Authorized		
Clark Renovations (Title IX)	7,950,000	4 - Study / Schematic Design	Authorized		
Upgrade Building Controls Campus-Wide	2,250,000	4 - Study / Schematic Design	Authorized		
Exterior Door Renovation Project	3,925,300	4 - Study / Schematic Design	Authorized		
DPS Consolidation & Accreditation Upgrades	5,346,000	4 - Study / Schematic Design	Authorized		
Façade Repairs - Phase 1B	7,775,000	4 - Study / Schematic Design	Authorized		
Utility Plant Improvements	5,600,000	6 - Final Design / Early Construction Packages	Approved		
Building Utility Submeter & SCADA	3,797,500	6 - Final Design / Early Construction Packages	Approved		
McCormack Hall: Roof Replacement and Building Envelope Repairs Phase 2	5,595,750	7 - Construction	Approved		
Repairs to Falling Sections of Harborwalk	4,388,317	7 - Construction	Approved		
S&S Loading Dock Concrete Repairs	2,423,680	7 - Construction	Approved		
Healey Ductwork Repair & Air Handling Unit Replacement	3,477,996	7 - Construction	Approved		
Network Refresh Edge Switches	3,554,456	7 - Construction	Approved		
Total	140,266,005				

Boston Projects: Conceptual (Not Yet Authorized)

Unauthorized Projects				
Project	Adjusted Cost (\$)			
Wheatley Hall Renovation	200,000,000			
Manning College of Nursing and Health Sciences	325,000,000			
Athletic Field and Parking Garage	108,000,000			
Total	633,000,000			

- Capital projects for future consideration that are consistent with campus master and strategic plans.
- Project costs generally reflect an order of magnitude based on current assumptions for potential scope & size, typical construction costs for similar building type & use, and a multiplier for soft cost & contingencies.
- Projects and related costs have not yet been vetted by studies, programming, or detailed cost estimates.
- Projects may not proceed without authorization by the Board or President, identification of a funding source, and inclusion in the financial forecast.

Highlights of the UMass Boston Campus Master Plan

For the full report please visit Campus Planning & Sustainability - UMass Boston (umb.edu)

- 1. Created in a transparent and inclusive process over 70 individual meetings and events.
- 2. Accommodates space for 725,000 GSF of new deficit building space.
- 3. Engages our **Boston location**.
- 4. Creates a more welcoming campus.
- 5. The **library** is transformed into the hub of student success.
- 6. Adds more **student space**, to encourage more time to be spent on campus
- 7. The plan supports collaboration and an open communal way of working.
- 8. Space constraints have a negative impact on current programs and impede future growth.
- 9. Better wayfinding would improve the sense of belonging.
- 10. Creates better connectivity and accessibility between buildings.

Campus Master Plan Dorchester Bay Heritage Building Renovation 1 Wheatley Hall 2 McCormick Hall 3 Healey Library 4 Quinn Administration Center 5 Service & Supply 6 Clark Athletic Center Other Campus Facilities John F. Kennedy Library 7 Integrated Science Complex 8 West Garage Campus Center University Hall Residence Hall East & West 2 Softball Field 13 Monan Park 1 Fox Point Dock **New Construction** Academic Building A B Academic/Recreation B Academic Building C Academic Building D Massachusetts Archive Academic Building E G Central Plant G ISC Addition (1) Campus Support Building Clark Athletic Center Addition Multi-purpose Field & Structured Parking **Calf Pasture Development** Mistoric Pumping Station Calf Pasture Development Site Site Improvements M Central Receiving Grand Stair Open Space/Plaza P Transit Hub Heritage Building Renovation New Construction

Campus Master Plan Update Alignment with Planning Principles









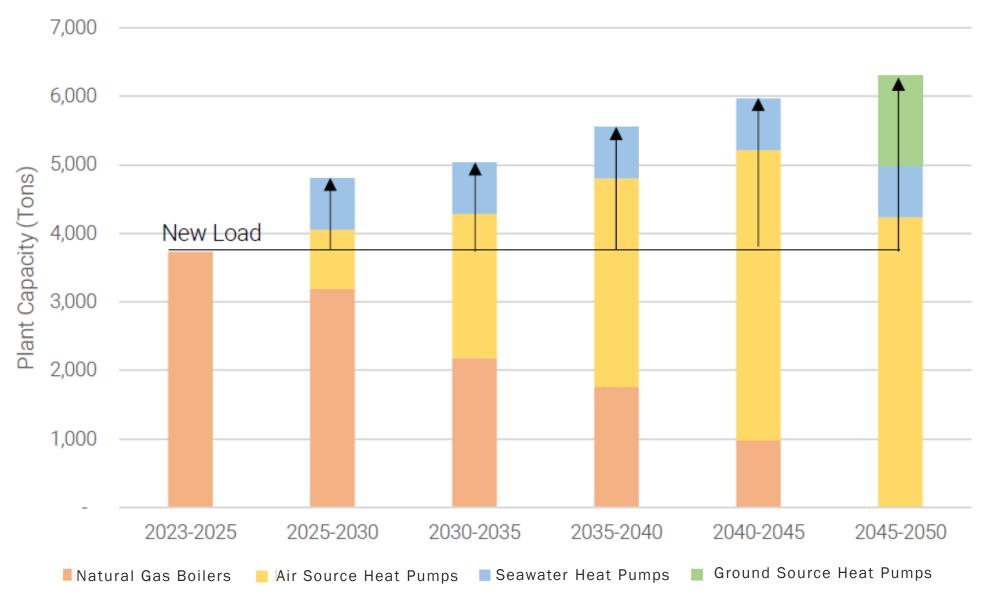
_				
	Create a welcoming, inclusive, and health promoting UMass Boston campus	Invest in a high-quality inclusive learning environment that supports the University's core values	Create a physical campus that supports community-university reciprocal engagement	Leverage assets and resources to support a sustainable, resilient, and nimble campus
Heritage Building Renovations Create equity for our human core	✓	✓	✓	✓
Healey Transformation to Learning Hub Support holistic student success	✓	✓	✓	✓
Service & Supply/Central Receiving Relocation Enable project supporting campus welcome	✓	✓		✓
New Academic Buildings Provide world class teaching and research environment	✓	✓	✓	✓
New Mixed-Use Building: Academic/Athletic/Recreation Develop a health promoting campus	✓	✓	✓	✓
Realign space in Campus Center Focus on co-curricular collaboration and student experience	✓	✓	✓	✓
Multi-purpose Field Empower well-being and equity	✓		✓	
New Research Facilities Invest in facilities to support our grand scholarly challenges	✓	✓	✓	
Central Plant expansion and resiliency improvements Priorize sustainability and meet carbon reduction goals	✓			✓

Highlights of the UMass Boston Energy and Carbon Master Plan

For the full report please <u>Campus Planning & Sustainability - UMass Boston (umb.edu)</u>

- 1. Sets path to meet 2050 goal to burn no onsite fossil fuels, reach net-zero emissions, and increase resilience (EO 594 & 569)
- 2. Prepared through a participatory process with Chancellors' Committee for Sustainability
- 3. Plans for 33% campus facilities deficit growth and Central Plant Replacement in 5 years
- 4. Accomplishes this by:
 - 1. Reducing building energy consumption and enhances resiliency in existing buildings
 - 2. Building very efficient and resilient new buildings
 - 3. Switching fuel sources by electrifying Central Building and expanding Sea-water heat pumps
 - 4. Utilizing renewable energy on and offsite

Heating Load Electrification

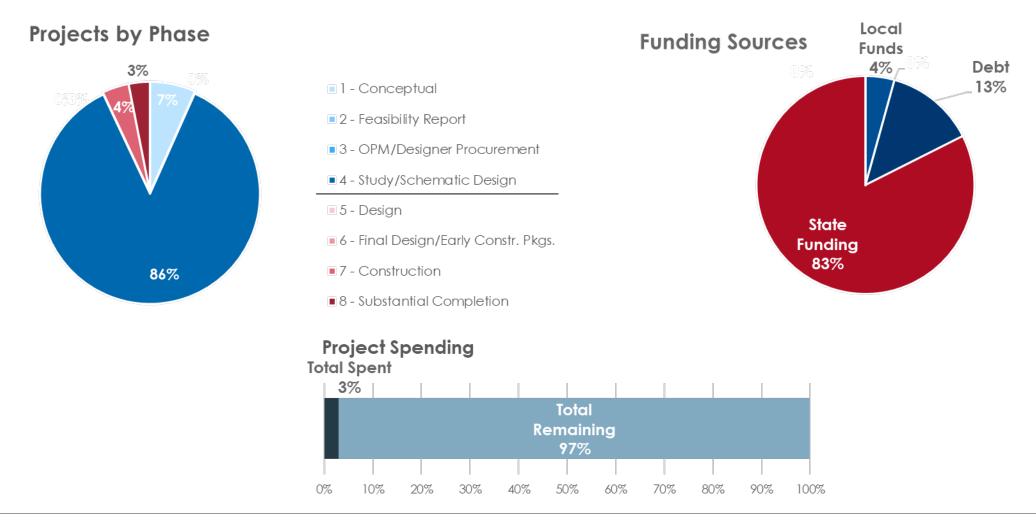


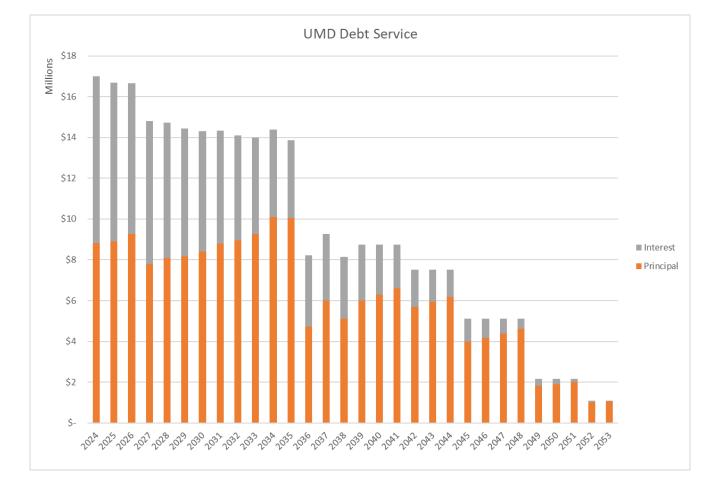
Dartmouth

- Relationship to Campus Strategic & Master Plans:
 - UMass Dartmouth's FY24-FY28 Capital Plan is focused on the preservation of campus assets by addressing critical building systems, interior shell, and exterior building envelope issues.
 - Central to the Campus Masterplan is our commitment to honor the legacy of the university's original architect while confronting our deferred maintenance challenge through the renovation of outdated facilities.
- Focus on Deferred Maintenance:
 - Our revised capital plan is focused solely on addressing and reducing the substantial deferred maintenance backlog that has grown steadily over the years. With many buildings (50%) over 50 years old, the life cycles of many major building components are past their useful life.
- Commitment to Sustainability:
 - UMass Dartmouth has partnered with DCAMM and CMTA to update and refresh the Campus Energy Masterplan that will
 provide a roadmap to reduce the burning of onsite fossil fuels on campus by 95% by 2050.

Dartmouth: 4 Projects; \$112M; 5% of Capital Plan

7% of Projects in Construction or Substantial Completion





		Acti	ual	
Key Ratio	FY2019	FY2020	FY2021	FY2022
Debt Service Burden (%)	7.8%	7.7%	4.1%	5.8%
Debt Service Coverage (x)	1.6	1.5	3.1	2.1
Financial Leverage (x)	0.29	0.31	0.42	0.51

_	Budget	Q3 Projection
_	F	Y2023
_	5.9%	5.8%
	1.8	1.7
	0.42	0.45

Budget	Forecast			
FY2024	FY2025	FY2026	FY2027	FY2028
5.9%	6.0%	5.6%	4.8%	4.7%
1.9	2.2	2.1	2.3	2.2
0.56	0.49	0.53	0.57	0.61

Dartmouth Projects: Board & President

Traditional Projects				
Project Adjusted Cost (\$) Project Phase Status				
LARTS HVAC Renovation/Upgrade	97,000,000	4 - Study / Schematic Design	Authorized	
Central Campus Building Entrance Upgrades	4,367,784	7 - Construction	Approved	
Total	101,367,784			

President Projects				
Project Adjusted Cost (\$) Project Phase Status				
CVPA Building Envelope Improvement Project	7,500,000	1 - Conceptual	Authorized	
McLean Campus Center AHU Replacement	3,486,298	8 - Substantial Completion	Approved	
Total	10,986,298			





Dartmouth Projects: Conceptual (Not Yet Authorized)

Conceptual (Not Yet Authorized) Projects				
Project	Adjusted Cost (\$)			
Multi Purpose Field House	20,800,000			
Campus Elevator Modernization Project Phase 2	2,500,000			
New Campus Entrance Road	10,000,000			
Violette Roof Replacement Project	2,000,000			
Foster Administration Window Replacement Project	2,750,000			
Roadway Repairs	6,220,000			
Law School - Deferred Maintenance	5,000,000			
Claire T. Carney Library Exterior Envelope Repair	14,000,000			
Central Administrative Services Building	12,690,000			
Campus Entrance Building	45,000,000			
Campus Center Addition (Student Union)	44,421,021			
Amphitheater Project	7,000,000			
ADA Renovations Immediate Needs	2,184,000			
STEM Discovery Facility	53,300,000			
Total	227,865,021			

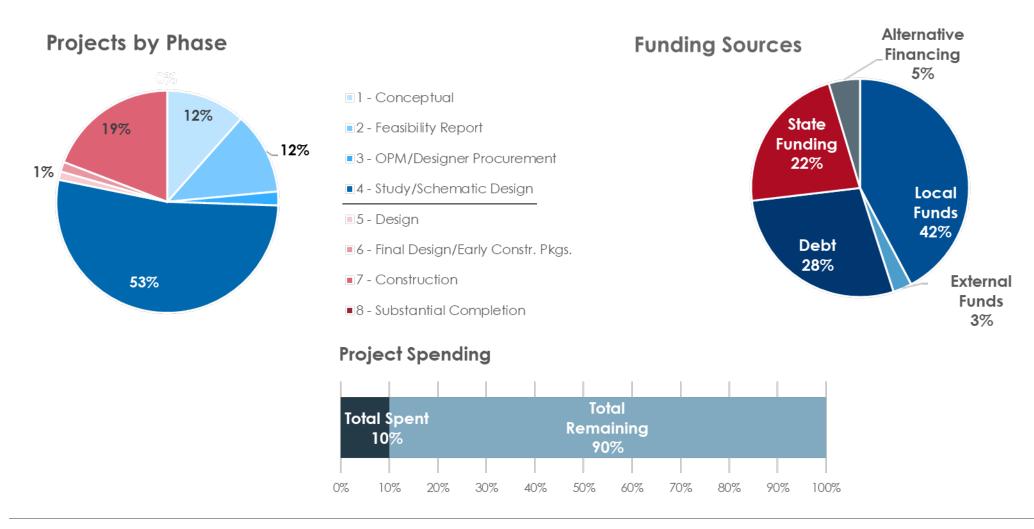
- Capital projects for future consideration that are consistent with campus master and strategic plans.
- Project costs generally reflect an order of magnitude based on current assumptions for potential scope & size, typical construction costs for similar building type & use, and a multiplier for soft cost & contingencies.
- Projects and related costs have not yet been vetted by studies, programming, or detailed cost estimates.
- Projects may not proceed without authorization by the Board or President, identification of a funding source, and inclusion in the financial forecast.

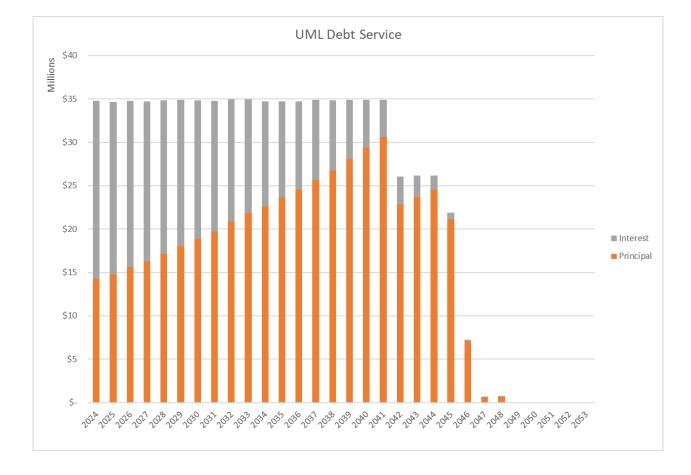
Lowell

- Relationship to Campus Strategic & Master Plans:
 - UMass Lowell's capital plan prioritizes projects that impact the student experience to help sustain
 enrollment levels through recruitment and retention as well as those that update and modernize facilities
 for instruction and research consistent with the goals of the campus's recently completed strategic plan
 and ongoing master planning to support it.
- Focus on Deferred Maintenance:
 - Enrollment, research, and faculty growth projections confirm that the campus does not need to increase
 its gross square footage but must instead focus on improving the quality and condition of its current
 buildings, particularly to support the demands of contemporary research and modernized instruction in
 STEM fields. Consistent with these objectives, this capital plan will significantly reduce deferred
 maintenance backlogs.
- Commitment to Sustainability:
 - A core tenet of UMass Lowell's Alternative Energy Master Plan is to incorporate measures to conserve and reduce energy consumption and greenhouse gas emissions into every capital project. The Olney Science Center major capital project, which is by far the largest investment in the capital plan, incorporates several measures to directly address these decarbonization goals. Additional projects will have proportionate beneficial impacts.

Lowell: 26 Projects; \$259M; 12% of Capital Plan

20% of Projects in Construction or Substantial Completion





		Actı	ıal	
Key Ratio	FY2019	FY2020	FY2021	FY2022
Debt Service Burden (%)	7.7%	6.8%	4.9%	6.6%
Debt Service Coverage (x)	1.9	2.0	3.4	2.5
Financial Leverage (x)	0.36	0.38	0.52	0.45

Budget	Q3 Pro	ojection	
FY2023			
6.6%	,)	7.1%	
2.3		2.3	
0.62		0.47	

Budget	Forecast			
FY2024	FY2025	FY2026	FY2027	FY2028
6.8%	6.4%	6.8%	6.4%	6.0%
2.3	2.5	2.3	2.4	2.5
0.48	0.56	0.56	0.58	0.60

Lowell Projects: Board

Traditional Projects				
Project	Adjusted Cost (\$)	Project Phase	Status	
Olney Project A - Instructional Modernization	127,000,000	4 - Study / Schematic Design	Authorized	
Critical Repair - Olsen Strategic Renovations, Repairs and Replaceme	21,445,756	7 - Construction	Approved	
Total	148,445,756			

Alternative Finance & Deliver	y Projects
Project	Adjusted Cost (\$)
Tsongas Center Annex	12,000,000
East Campus Development	TBD
Total	12,000,000

Lowell Projects: President

President Projects				
Project	Adjusted Cost (\$)	Project Phase	Status	
South Campus Electrical & Steam Infrastructure	5,500,000	1 - Conceptual	Authorized	
Campuswide Space Consolidation to vacate smaller buildings	5,000,000	1 - Conceptual	Authorized	
Comley Lane Theater Upgrades	2,000,000	1 - Conceptual	Authorized	
Residence Hall & Student Affairs Renewal Program Phase II	9,000,000	1 - Conceptual	Authorized	
BAL-214 HVAC and Full Refresh	4,000,000	1 - Conceptual	Authorized	
East Campus Development Enabling Projects	3,000,000	1 - Conceptual	Authorized	
LeLacheur Park Compliance Upgrades and Deferred Maintenance	3,000,000	2 - Feasibility Report	Authorized	
Dandeneau First Floor Makerspace Expansion	7,500,000	2 - Feasibility Report	Authorized	
Weed Hall Third Floor Renovations	4,600,000	2 - Feasibility Report	Authorized	
eSports Arena	4,500,000	2 - Feasibility Report	Authorized	
Critical Repairs - Pinanski Electrical Infrastructure	3,400,000	2 - Feasibility Report	Authorized	
Costello D1 Improvements Phase 2 - Fill & Repurpose Pool Area	4,500,000	2 - Feasibility Report	Authorized	
Weed Hall Critical Repairs Investments	2,000,000	2 - Feasibility Report	Authorized	
Ball Hall Critical Repairs Investments	5,000,000	3 - Owner's Project Manager/Designer Procurement	Authorized	
Wannalancit C Stack	2,875,000	4 - Study / Schematic Design	Authorized	
Dugan - Art & Design 3D Studio Renovation	3,000,000	5 - Design	Approved	
Olney Laser Lab	3,540,000	6 - Final Design / Early Construction Packages	Approved	
Critical Repair Tsongas HVAC	9,500,000	7 - Construction	Approved	
Southwick Lowell Advanced Robotics Initiative (LARI), Math & Chem E	7,410,000	7 - Construction	Approved	
Durgin Concert Hall	2,750,000	7 - Construction	Approved	
Pinanski Radiation Physics Lab	3,510,000	7 - Construction	Approved	
Riverhawk Village Centralize Water Heaters	2,650,000	7 - Construction	Approved	
Total	98,235,000			

Lowell Projects: Conceptual (Not Yet Authorized)

Conceptual (Not Yet Authorized) Projects			
Project	Adjusted Cost (\$)		
Artifical Turf at LeLacheur and Riverview Field	3,500,000		
Durgin Hall Renewal & Addition	65,000,000		
OLN - renovate vacated Chemistry Teaching Labs for Research	4,000,000		
Renovate Alumni & Lydon Stacks	12,000,000		
Modernization and Improvement of North Campus Teaching and Re:	100,000,000		
O'Leary Renewal	2,200,000		
Residential Hall Comprehensive Renewal Program - Future Phases	100,000,000		
Olney Project B - Building Infrastructure (State Major Capital Reques	200,000,000		
North Quad Infrastructure Renewal (HVAC & Fire Protection)	12,000,000		
Weed Hall Renewal	100,000,000		
Wannalancit Façade Repointing	4,000,000		
South Campus Master Plan - Initial Space & Mall Improvements - Pha	20,000,000		
Ball Hall Instructional Lab Renovations for ECE and Mechanical Engin	11,500,000		
Ball Hall Comprehensive Renewal Phase II	155,000,000		
Costello Phase III	4,500,000		
Weed entry/basement egress/freezer farm annual call request	2,900,000		
Olsen Biology Instructional Lab	3,800,000		
Total	800,400,000		

- Capital projects for future consideration that are consistent with campus master and strategic plans.
- Project costs generally reflect an order of magnitude based on current assumptions for potential scope & size, typical construction costs for similar building type & use, and a multiplier for soft cost & contingencies.
- Projects and related costs have not yet been vetted by studies, programming, or detailed cost estimates.
- Projects may not proceed without authorization by the Board or President, identification of a funding source, and inclusion in the financial forecast.





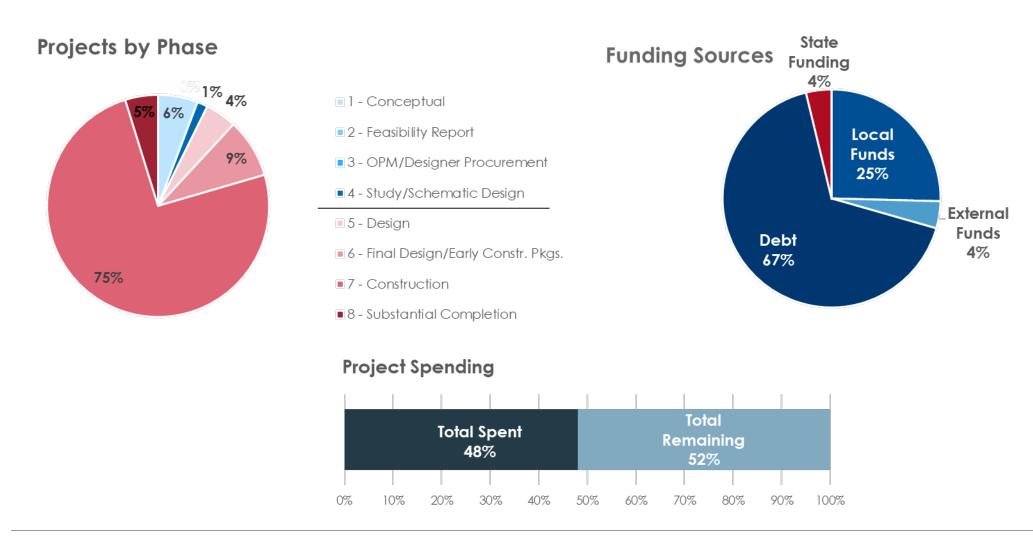


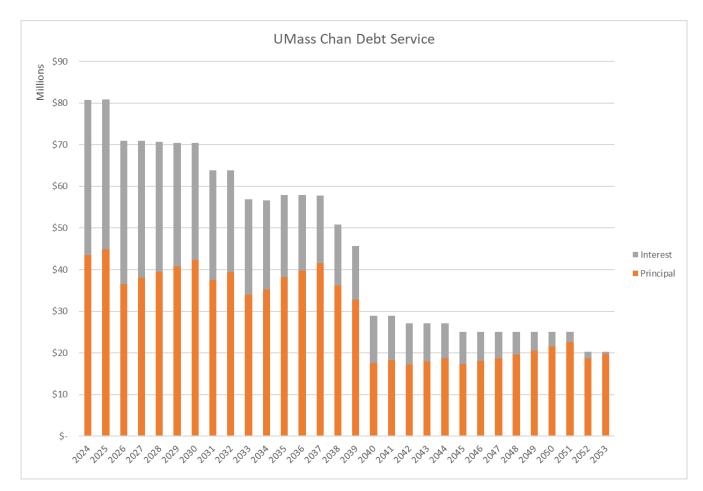
UMass Chan

- Relationship to Campus Strategic & Master Plans:
 - The Capital Plan for the UMass Chan Medical School continues to be guided by two key institutional documents; the UMass Chan Impact 2025 Strategic Plan and the 2019 Medical School Master Plan.
 - The Capital Plan supports the strategic priorities laid out in Impact 2025, which includes major milestones to be achieved between 2020 and 2025 related to its missions in medical education, academic research, healthcare delivery and public service.
 - The 2019 Master Plan provides UMass Chan with a functional and detailed blueprint for space planning and construction with a focus on enrollment growth and collaborative, technology-integrated learning spaces, and accommodates growth and efficiencies in aligning with the goals of the research enterprise; ForHealth Consulting; and Mass Biologics.
- Focus on Deferred Maintenance:
 - The UMass Chan Capital Plan includes deferred maintenance and repair of the aging Medical School facilities, power plant and utility
 infrastructure with a focus on incorporating resilient and energy-efficient technologies and upgrading life safety systems and is informed
 by DM backlog lists maintained by Facilities Management.
 - In support of the strategic priorities, the Capital Plan addresses the need to repurpose and refresh existing space to support programmatic growth while addressing building code deficiencies and improved accessibility.
- Commitment to Sustainability:
 - UMass Chan's commitment to sustainability is represented by the 2021 Sustainability Climate Action Plan, 2023 Decarbonization Plan currently underway, and the schools support of Executive Oder 594: Decarbonizing and minimizing environmental impacts of State government.
 - In practice, this commitment is highlighted in the design of the New Educational Research Building which features energy efficiency
 measures to reduce energy use intensity, and a geothermal systems which will reduce greenhouse gas emissions from the building by 55
 percent.

UMass Chan: 28 Projects; \$524M; 25% of Capital Plan

80% of Projects in Construction or Substantial Completion





	Actual			
Key Ratio	FY2019	FY2020	FY2021	FY2022
Debt Service Burden (%)	5.5%	4.9%	2.0%	5.1%
Debt Service Coverage (x)	2.6	2.7	5.8	2.3
Financial Leverage (x)	0.98	0.84	1.15	0.95

Budget	Q3 Projection
F	Y2023
7.0%	7.3%
2.0	1.8
0.91	0.93

Budget	Forecast			
FY2024	FY2025	FY2026	FY2027	FY2028
7.1%	6.8%	5.7%	5.5%	5.4%
1.9	1.9	2.1	2.1	2.1
0.89	0.95	1.07	1.17	1.30
	7.1% 1.9	FY2024 FY2025 7.1% 6.8% 1.9 1.9	FY2024 FY2025 FY2026 7.1% 6.8% 5.7% 1.9 1.9 2.1	FY2024 FY2025 FY2026 FY2027 7.1% 6.8% 5.7% 5.5% 1.9 1.9 2.1 2.1

UMass Chan Projects: Board & President

Traditional Projects				
Project	Adjusted Cost (\$)	Project Phase	Status	
Departmental equipment purchases	10,000,000 1 - 0	Conceptual	Authorized	
Parking Lot Maintenance - Main Campus	10,840,000 1 - 0	Conceptual	Authorized	
Medical School - Basic Wing Mechanical Penthouse	11,000,000 6 - F	Final Design / Early Construction Packages	Approved	
Student Wing Substation, Risers and Electrical Room Replacements	12,000,000 6 - F	Final Design / Early Construction Packages	Approved	
New Education and Research Facility	350,000,000 7 - 0	Construction	Approved	
Basic Wing Substations, Risers and Electrical Room Replacements	13,533,930 7 - 0	Construction	Approved	
Install Chiller 6	14,200,000 8 - S	Substantial Completion	Approved	
Total	421,573,930			

President Projects					
Project	Adjusted Cost (\$)	Project Phase	Status		
Fall River MBL CGMP Upgrades	9,500,000	1 - Conceptual	Authorized		
Library repurposing and renovations	5,500,000	4 - Study / Schematic Design	Authorized		
HOAGLUND-PINCUS FORHEALTH OFFICE RENOVATIONS	2,500,000	4 - Study / Schematic Design	Authorized		
Medical School - 7th Floor new BSL3 Lab	8,800,000	5 - Design	Approved		
E/M DM - 5 School HVAC Upgrades / Replacements - Student Wing Mechanical Systems and AHU	4,000,000	5 - Design	Approved		
E/M DM - 5 School HVAC Upgrades / Replacements - Amphitheater Mechanical Systems and AHU	4,000,000	5 - Design	Approved		
MEDICAL SCHOOL - LEVEL A and 7TH FLOOR ABSL3 and BSL3 Upgrades and Repairs	4,300,000	5 - Design	Approved		
Childcare Expansion	2,800,000	5 - Design	Approved		
POWER PLANT - SUBSTATION CP-1 REPLACEMENT	4,870,000	6 - Final Design / Early Construction Packages	Approved		
POWER PLANT - OIL CRYPT MODERNIZATION	3,110,000	6 - Final Design / Early Construction Packages	Approved		
Basic Wing Restroom Upgrade (14 Rooms)	4,500,000	6 - Final Design / Early Construction Packages	Approved		
Clinical Wing Restroom Upgrades (14 Rooms)	4,110,000	6 - Final Design / Early Construction Packages	Approved		
Gnotobiotics Core (LRB)	5,500,000	6 - Final Design / Early Construction Packages	Approved		
POWER PLANT - 5KV SWITCHGEAR REPLACEMENT	2,150,000	7 - Construction	Approved		
MAIN CAMPUS - METERING UPGRADES	5,141,500	7 - Construction	Approved		
MEDICAL SCHOOL - LEVEL A ANATOMY LAB RENOVATIONS	2,500,000	7 - Construction	Approved		
Medical School Elevator Replacement	5,000,000	7 - Construction	Approved		
MAIN CAMPUS - STEAM DISTRIBUTION UPGRADES	5,141,500	7 - Construction	Approved		
Clinical Wing Renovation - 4th Phase (2nd Floor)	8,100,000	7 - Construction	Approved		
Clinical Wing Substations, Risers and Electrical Room Replacements	8,300,000	8 - Substantial Completion	Approved		
POWER PLANT - COOLING TOWER 4 REPLACEMENT	2,620,000	8 - Substantial Completion	Approved		
Total	102,443,000				

UMass Chan: Conceptual (Not Yet Authorized)

Conceptual (Not Yet Authorized) Projects			
Project	Adjusted Cost (\$)		
Misc. Renovations WCCC	10,000,000		
South Street Building 1 Renovations	7,000,000		
Balance of Plant Controls (BOP) Upgrade	22,575,000		
POWER PLANT - BATTERY STORAGE	5,000,000		
POWER PLANT - EMERGENCY DIESEL GENERATION	5,500,000		
Basic Wing Mechanical Systems and AHU	14,000,000		
MEDICAL SCHOOL - FIRE ALARM SYSTEM UPGRADES	2,150,000		
Neuro Nexus, A Level Renovations	23,000,000		
MEDICAL SCHOOL - BASIC WING ELEVATORS - PE-5-8 and SE-3	3,110,000		
MEDICAL SCHOOL - SCHOOL / HOSPITAL PRESSURIZATION - CW AC-13/14	2,620,000		
MEDICAL SCHOOL - A-LEVEL / ANATOMY AC-26-28 REPLACEMENT	4,870,000		
Total	99,825,000		

- Capital projects for future consideration that are consistent with campus master and strategic plans.
- Project costs generally reflect an order of magnitude based on current assumptions for potential scope & size, typical construction costs for similar building type & use, and a multiplier for soft cost & contingencies.
- Projects and related costs have not yet been vetted by studies, programming, or detailed cost estimates.
- Projects may not proceed without authorization by the Board or President, identification of a funding source, and inclusion in the financial forecast.







Traditional Project Votes

• There is one project seeking vote 1 this quarter at the Amherst campus.

Project Name	Vote 1	Local Funding
North Campus Energy Exchange Center	24,000,000	24,000,000*
TOTAL	\$24,000,000	\$24,000,000

Amherst: North Campus Energy Exchange Center \$24M

- Responsive to Executive Order 594 mandate for efficient electric heating and cooling for new construction
- Installation of geothermal wells and related infrastructure to support heating/cooling for CSL & SEL buildings.
- Leverages existing spare bay in the campus North Chiller Plant for fit out for the energy exchange infrastructure
- Regional system provides operational efficiencies, improved resiliency and expandable infrastructure
- Pursuing Inflation Reduction Act Tax Credit for Clean Energy and Efficiency



Project site plan

Inflation Reduction Act (IRA) - Overview

Colleges and Universities are Eligible for Energy Tax Incentives

- August 16, 2022, Congress passed the IRA modifying and creating new energy tax credits to support clean energy initiatives.
- IRA now allows exempt and certain governmental entities to benefit from these tax credits.

Tax Credit Program for Clean Energy and Efficiency*

- Provides refundable tax credits to tax-exempt entities.
- Base credit of 6%, 30% when "apprenticeship" and "prevailing wage" requirements are met.
- Credits reduced when tax-exempt financing is used to fund project.
- IRS continues to provide additional guidance.

UMass Pursuing Opportunities Under Program

Working with outside consultants to identify potential projects

Example: Amherst North Campus Energy Exchange Project

Cost of the Project \$24.0M

Estimated 30% Credit \$7.2M




- There are three projects seeking vote 2 this quarter at UMass Chan.
- These projects had previously received President approval, but project costs have exceeded \$10M

			Funding Sources	
Project Name	Vote 1*	Vote 2	Local Funding	State
Basic Wing Mechanical Penthouse	6,800,000	11,000,000	11,000,000	-
Basic Wing Substations, Risers and Electrical Room Replacements	6,000,000	13,533,930	10,233,930	3,300,000
Student Wing Substation, Risers and Electrical Room Replacements	6,000,000	12,000,000	8,700,000	3,300,000
TOTAL	\$18,800,000	\$36,533,930	\$29,933,930	\$6,600,000

<u>UMass Chan:</u> Medical School - Basic Wing Mechanical Penthouse \$11M

- This project will create space to modernize the electrical substations and mechanical air handling units within the Basic Wing of the original School building. It will enable the following projects:
 - Basic Wing Substation Replacement
 - Basic Wing AC unit replacement, including heat recovery
 - New BSL3 laboratory construction
- This program of projects within the Basic Wing will allow for increased mechanical and electrical reliability, as well as significant energy savings over the existing original (c. 1970) equipment.



Rendering of new penthouse

<u>UMass Chan:</u> Basic Wing Substation, Risers, & Electrical Room Replacements \$13.5M

- 2nd of 3 School substation projects involving the replacement of 1970 normal and emergency substation gear and reconstruction of the distribution riser to eight floors of the Medical School Basic Wing.
- New equipment will remedy and mitigate ongoing issues and outages due to the age, condition, and lack of available parts for the existing systems. This will greatly improve reliability and resiliency.
- Code and safety issues will also be addressed, including new electrical distribution for life safety, fire pump, elevators, and legally required systems.



Existing substation to be replaced

<u>UMass Chan:</u> Student Wing Substation, Risers, & Electrical Room Replacements \$12M

- 3rd of 3 School substation projects involving the replacement of 1970 normal and emergency substation gear and reconstruction of the distribution riser to eight floors of the Medical School Student Wing.
- New equipment will remedy and mitigate ongoing issues and outages due to the age, condition, and lack of available parts for the existing systems. This will greatly improve reliability and resiliency.
- Code and safety issues will also be addressed, including new electrical distribution for life safety, fire pump, elevators, and legally required systems.



Completed clinical wing substation as an example